

Spectrum Visions Global, Inc.

June 2010

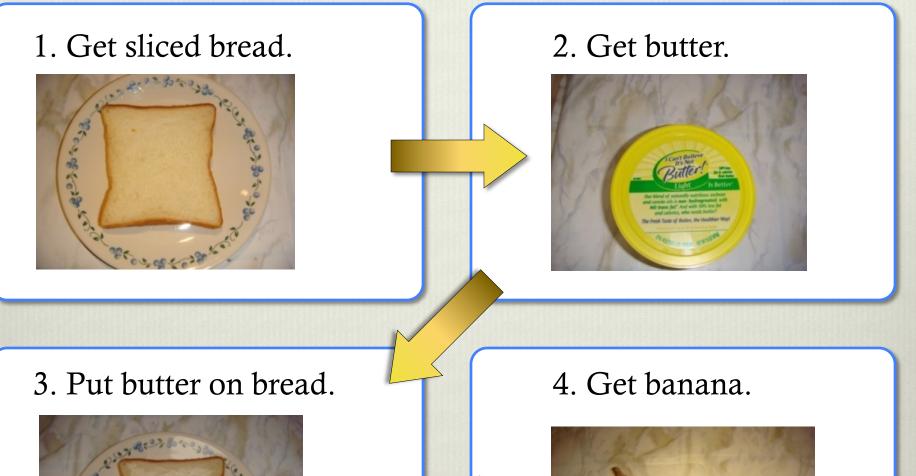
What you need to prepare

Ingredients

- Bread
- Banana
- Butter

Tools

- Knife
- Butter Knife
- Cutting Board
- Mitts
- 1 Plate
- Baking Sheet








5. Peel banana.



6. Slice banana.

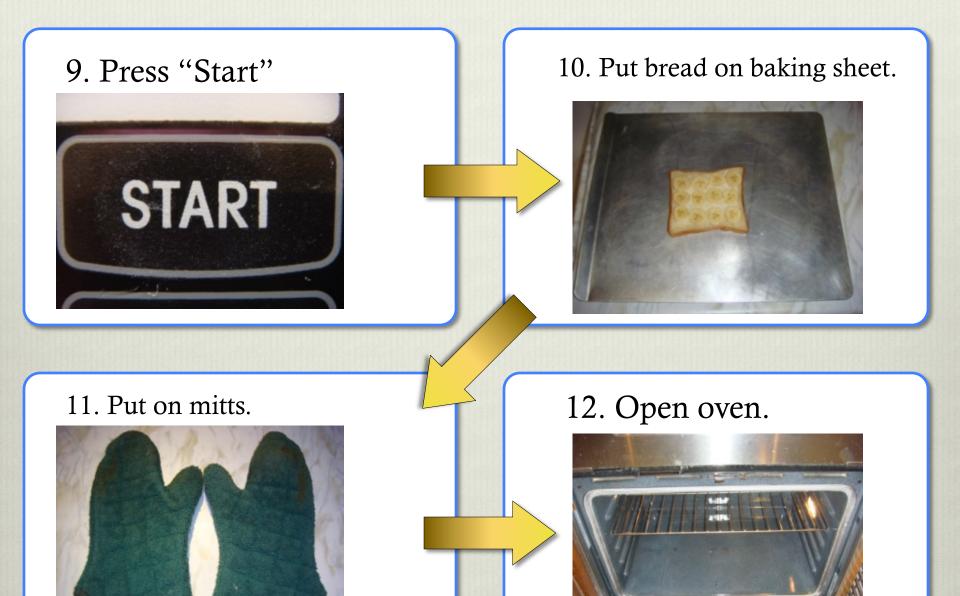


7. Put sliced banana on bread



8. Press "Broil" on oven







14. Close oven.

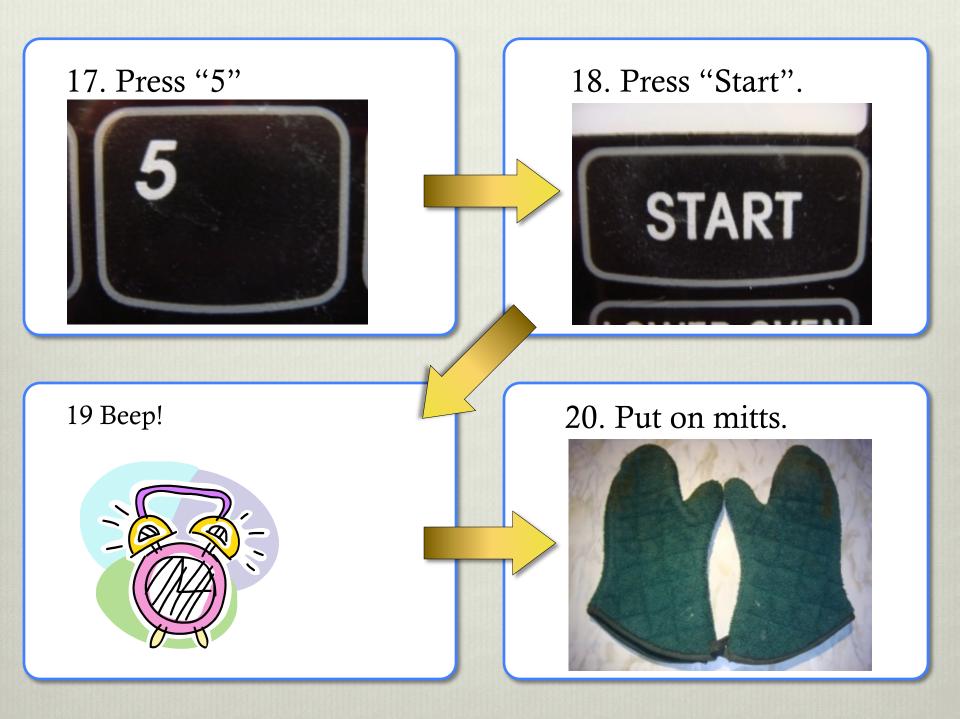


15. Take off mitts.



16. Press "Cook".





21. Open oven.



22. Take toast out.



23. Close oven.




24. Take off mitts



25. Put toast on plate.

```
26. Enjoy!
```



Disclaimer

Spectrum Visions Global, Inc. ("SVG") provide only the space in its website to post Recipes, and does not warrant or assume any legal liability or responsibility for the accuracy, completeness, safety or usefulness of any information, apparatus, product, or process disclosed in this website. SVG does not warrant or make any representation that any and all of Recipes posted on SVG's website do not infringe upon any third party's rights. SVG does not endorse or recommend any of the Recipes posted in its website. The views and opinions of authors of Recipes expressed or implied on SVG's Web sites do not necessarily state or reflect those of SVG, and they may not be used for the purposes of showing SVG's approval or endorsement.