
PB sandwich



Spectrum Visions Global, Inc.

What you need to prepare

Ingredients

- Loaf of bread
- Banana
- Peanut-butter

Tools

- Toaster
- Butter knife


Bring a loaf of bread



Bring the Peanut butter




Open the peanut butter



Bring a butter knife



Get some Peanut butter with the butter knife




Spread the peanut butter on the bread



Bring a banana




Peel the banana



Rip off bitts of banana



Place the bitts of banana on top of the bread



Open the toaster



Place the toast inside the toaster



Close the toaster



Set it to 5 min




Wait for 5 min



Open the toaster





Disclaimer

Spectrum Visions Global, Inc. ("SVG") provide only the space in its website to post Recipes, and does not warrant or assume any legal liability or responsibility for the accuracy, completeness, safety or usefulness of any information, apparatus, product, or process disclosed in this website. SVG does not warrant or make any representation that any and all of Recipes posted on SVG's website do not infringe upon any third party's rights. SVG does not endorse or recommend any of the Recipes posted in its website. The views and opinions of authors of Recipes expressed or implied on SVG's Web sites do not necessarily state or reflect those of SVG, and they may not be used for the purposes of showing SVG's approval or endorsement.